#### **Question 1:**

What is meant by modification of root? What type of modification of root is found in the

- (a) Banyan tree
- (b) Turnip
- (c) Mangrove trees

#### Answer

Primarily, there are two types of root systems found in plants, namely the tap root system and fibrous root system. The main function of the roots is to absorb water and minerals from the soil. However, roots are also modified to perform various other functions. The roots of some plants act as storage sites for food, some provide support to massive plant structures, while others absorb oxygen from the atmosphere.

# Roots and its modifications in various plants:

## (a) Banyan tree

The banyan tree (*Ficus benghalensis*) has massive pillar-like adventitious roots arising from the aerial part of the stem. These roots grow towards the ground and provide support to the tree. Such roots are called prop roots.

#### (b) Turnip

The roots of turnip (*Brassica rape*) help in the storage of food. Similar food-storing roots are found in radishes, carrots, and sweet potatoes.

#### (c) Mangrove tree

The roots of mangrove plants grow vertically upwards from the soil for the absorption of oxygen from the atmosphere as the soil is poorly aerated. These types of roots are called pneumatophores.

# **Question 2:**

Justify the following statements on the basis of external features

- (i) Underground parts of a plant are not always roots
- (ii) Flower is a modified shoot

#### Answer

Class XI

(i) Various parts of plants are modified into underground structures to perform various functions such as stems, leaves, and even fruits.

The stems in ginger and banana are underground and swollen due to storage of food. They are called rhizomes. Similarly, corm is an underground stem in *Colocasia* and *Zamin-khand*. The tips of the underground stem in potato become swollen due to the accumulation of food and forms tuber. Tubers bear eyes, which are subtended by a leaf scar. Basal leaves in onions become fleshy because of the accumulation of food. In peanuts, the flower after fertilization gets pushed inside the soil by growing a flower stalk. The formation of fruits and seeds takes place inside the soil.

(ii) During the flowering season, the apical meristem gives rise to the floral meristem. The axis of the stem gets condensed, while the internodes lie near each other. Instead of leaves, various floral appendages arise from the node. Therefore, it can be said that the flower is a modified shoot.

#### **Question 3:**

How is pinnately compound leaf different from palmately compound leaf? Answer

| ∨Pinnately compound leaf                                                                  | Palmately compound leaf                                              |
|-------------------------------------------------------------------------------------------|----------------------------------------------------------------------|
| The leaflets are attached to the common axis, called rachis.                              | The leaflets are attached at a common point on the leaf stalk.       |
| Examples include <i>neem</i> and <i>Cassia fistula</i> ( also called golden shower plant) | Examples include silk cotton ( <i>Bombax</i> ) and <i>Cannabis</i> . |

## **Question 4:**

Explain with suitable examples the different types of phyllotaxy?

Class XI Chapter 5– Morphology of Flowering Plants

Biology

#### Answer

Phyllotaxy refers to the pattern or arrangement of leaves on the stem or branch of a plant. It is of three types, alternate, opposite, and whorled phyllotaxy.

In alternate phyllotaxy, a single leaf arises from the node of a branch. This type of phyllotaxy is observed in the sunflower, mustard, and peepal. Plants with opposite phyllotaxy have two leaves arising from the node in opposite directions. It is found in guava and *jamun* plants. Plants with whorled phyllotaxy have three or more leaves arising from the node. It is found in *Alstonia*.

#### **Question 5:**

Define the following terms:

- (a) Aestivation
- (b) Placentation
- (c) Actinomorphic
- (d) Zygomorphic
- (e) Superior ovary
- (f) Perigynous flower
- (g) Epipetalous Stamen

#### Answer

## (a) Aestivation

The term 'aestivation' refers to the mode in which sepals or petals are arranged in a floral bud with respect to other floral members. There are four types of aestivation in plants i.e., valvate, twisted, imbricate, and vexillary.

#### (b) Placentation

The term 'placentation' refers to the arrangement of ovules within the ovary of a flower. It is primarily of five types, namely marginal, basal, parietal, axile, and free central.

## (c) Actinomorphic

Actinomorphic flowers can be divided into two radial halves by any radial plane passing through its centre. Examples of these flowers include chilly and mustard.



## Class XI

## Chapter 5– Morphology of Flowering Plants

Biology

## (d)Zygomorphic

Zygomorphic flowers are those flowers which can be divided into two similar halves by a single vertical plane. Examples of these flowers include pea and beans.

# (e) Superior ovary

Superior ovary flowers are those flowers in which the gynoecium is present at the highest position, while other floral parts are arranged below it. A flower with this arrangement is described as hypogynous. Examples include brinjal and mustard.

## (f) Perigynous flower

In perigynous flowers, the gynoecium is present in the centre and the rest of the floral parts are arranged at the rim of the thalamus at the same level. Examples include plum and rose.

## (g) Epipetalous Stamen

Epipetalous stamens are stamens attached to the petals. They are found in brinjal.

## **Question 6:**

Differentiate between

- (a) Racemose and cymose inflorescence
- **(b)** Fibrous roots and adventitious roots
- (c) Apocarpous and syncarpous ovary

#### Answer

- 1) Younger flowers are present at the tip while older flowers are arranged at the base of this inflorescence. Such an arrangement is called acropetal succession.
- 2) The main axis in racemose inflorescence continues to grow and produce flowers laterally.
- 1) Younger flowers are present at the base of the inflorescence, while older flowers are present at the top. Such an arrangement is called basipetal succession.
- 2) The main axis in cymose inflorescence has limited growth, which later terminates into a flower.

#### **Fibrous root**

- 1) In monocots, the primary root which develops from the radicle of the seed is short-lived and is replaced by a large number of roots arising from the base of the stem.
- 2) It is found in wheat and other cereals.

#### Adventitious root

- 1) These roots arise from any part of the plant other than the radicle of seeds.
- 2) It is found in banyan, *Monstera*, and other plants.

## **Apocarpous ovary**

# 1) The flowers with apocarpus ovary have more than one carpel. These carpels are free.

2) It is found in lotus and rose flowers.

## **Syncarpous ovary**

- 1) The flowers with syncarpous ovary have more than one carpel. However, these carpels are fused.
- 2) It is found in the flowers of tomato and mustard.

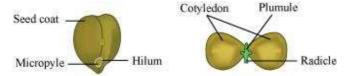
#### **Question 7:**

Draw the labelled diagram of the following:

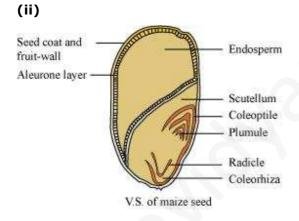
- (i) Gram seed
- (ii) V.S. of maize seed

Answer

(i)



Structure of Gram seed



## Question 8:

Describe modifications of stem with suitable examples

Answer

Stems of various plants have undergone modifications to perform different functions.

# Underground stems or storage stems:

Examples: Rhizomes, Corms, tubers

In ginger and banana, the underground stem is called a rhizome. The underground stem in *Colocasia* (*arvi*) is known as corm. Rhizomes and corms are underground stems, modified for the storage of food. Also, these stems help in vegetative



Class XI Chapter 5– Morphology of Flowering Plants

Biology

reproduction of these plants. The tips of the underground stem in potato plants become swollen due to the accumulation of food. The potato is a tuber that helps in the storage of food and bears eyes on it. Subtended by a leaf scar, these eyes bear buds that give rise to new plants.

## **Supportive stems**

Example: tendril

The stem in some weak plants bear thin, slender, and spirally-coiled structures called tendrils that help the plant get attached to nearby structures for support. Tendrils are found in cucumbers, melons, and other members of the family *Cucurbitaceae*.

#### **Protective stems**

Example: Thorns

The stem in *bougainvillea* and citrus plants (like lemon and orange) bear sharp, pointed structures called thorns, which provide protection to the plant from herbivores.

## **Photosynthetic stems**

Example: Opuntia

The stem in the *Opuntia* is green. It carries out the process of photosynthesis in the absence of leaves.

#### Others stem modifications

In some plants, underground stems such as grasses spread in the soil and help in perenation. These stems are called runners.

The short lateral stem called the offset in some aquatic plants (such as *Eichhornia*) bears leaves and tufts of roots at the node and gives rise to new plants.

#### Question 9:

Take one flower each of families Fabaceae and Solanaceae and write its semitechnical description. Also draw their floral diagrams after studying them.

Answer

## (1) Family Fabaceae/Papilionaceae (pea plant)

Fabaceae/Papilionaceae is a sub-family of the Leguminoseae family.

## **Vegetative features:**

Habit: Pinnately compound, alternately arranged with leaf tendrils with the pulvinus present at the leaf base along folacious stipules.

Root: Tap root system with root nodules.

#### Floral features:

Inflorescence: Racemose, generally axial than terminal Flower: Zygomorphic and bisexual flowers are found

Calyx: It contains five sepals which are gamosepalous while aestivation is imbricate.

Corolla: It contains five petals (polypetalous) with vexillary aestivation.

Androecium: It consists of ten anthers that are diadelphous with dithecous anthers.

Gynoecium: Monocarpellary superior ovary which is unilocular with marginal

placentation.

Fruit: Legume pod with non-endospermic seeds

Floral formula: \* K(5) C<sub>1+2+(2)</sub> A(9)+1G<sub>1</sub>

**Economic importance:** Peas are used as vegetables for making various culinary preparations.



Floral diagram of family Papilionaceae

## (2) Flowers of Solanum nigrum

Family Solanaceae

# **Vegetative features:**

Habit: Erect, herbaceous plant



Class XI Chapter 5- Morphology of Flowering Plants

Biology

Leaves: Simple, exstipulate leaves with reticulate venation

Stem: Erect stem with numerous branches.

Floral features:

Inflorescence: Solitary and axillary

Flowers: Actinomorphic, bisexual flowers

Calyx: Calyx is composed of five sepals that are united and persistent. Aestivation is

valvate.

Corolla: Corolla consists of five united petals with valvate aestivation.

Androecium: It consists of five epipetalous stamens.

Gynoecium: It consists of bicarpellary syncarpous superior ovary with axile

placentation. Fruits: Berry

Seeds: Numerous, endospermous

 $\bigoplus \bigcap K_{(5)} \widehat{C_{(5)}} \widehat{A_5} \underline{G_{(2)}}$ 

Floral formula:

**Economic importance:** Used for medicinal purposes.



Floral diagram of family Solanaceae

## **Question 10:**

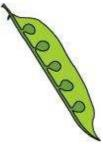
Describe the various types of placentations found in flowering plants.

Answer

Placentation refers to the arrangement of ovules inside the ovary. It is of five basic types.

## (A) Marginal placentation:

The ovary in which the placenta forms a ridge along the ventral suture of the ovary and the ovules develop on two separate rows is known to have marginal placentation. This type of placentation is found in peas.



# (B) Parietal placentation

When the ovules develop on the inner walls of the ovary, the ovary is said to have parietal placentation.



## **C)** Axile placentation

In axile placentation, the placenta is axial and ovules are attached to it. Examples include China rose, lemon, and tomato.



## (D) Basal placentation

The ovary in which the placenta develops from its base and a single ovule is found attached to the base is said to have basal placentation. It is found in marigold and sunflower.



## (E) Free central placentation

In free central placentation, the ovules develop on the central axis while the septa are absent. This type of placentation is found in *Dianthus* and primrose.



## Question 11:

What is a flower? Describe the parts of a typical angiosperm flower? Answer

A flower can be defined as the reproductive unit of any flowering plant (angiosperms). Flowers carry out sexual reproduction in angiosperms. A typical flower is a modified stem with a condensed axis. A flower has four different parts i.e., the calyx, corolla, androecium, and gynoecium. Androecium and gynoecium represent the male and female reproductive organs of a flower (respectively). Bisexual flowers are those which contain both androecium and gynoecium, while unisexual flowers contain either gynoecium or androecium. The corolla and the calyx are generally distinct, but may sometimes be fused (called perianth). A flower that contains all four floral parts is called a complete flower.

## **Parts of flowers**

eVidyarthi

FREE Education

**(A)** The calyx forms the outermost whorl of a flower, which contains sepals. They are green, leaf-like structures that cover and protect the flowers during the bud stage. When the sepals of a flower are free, they are called polysepalous, while fused sepals of a flower are called gamosepalous.

Chapter 5– Morphology of Flowering Plants

- **(B) The corolla** of a flower is a layer that lies inside the calyx. It contains beautifully coloured petals, which help in attracting insects for pollination. When the petals are free, they are called polypetalous, while fused petals are called gamopetalous.
- **(C)** The androecium or the stamen is the male reproductive part of a flower. It consists of two parts, the filament and the bilobed anther. The bilobed anther is the site for meiosis and the generation of pollen grains.
- **(D) Gynoecium** represents the female reproductive part of a flower. It consists of an ovary. The ovary is connected by a long tube (called style) to the stigma. The ovary bears numerous ovules attached to the placenta.

#### **Question 12:**

How do the various leaf modifications help plants?

#### Answer

The main function of the leaves is to carry out the process of photosynthesis. However, in a few plants, leaves are modified to perform different functions.

- (a) Tendrils: The leaves of a pea plant are modified into tendrils that help the plant in climbing.
- **(b)** Spines: The leaves in cactus are modified into sharp spines that act as an organ of defense.
- (c) Phyllode: The leaves of some Australian acacia are short-lived and soon replaced by flattened, green structures called phyllodes that arise from the petiole of the leaves. The petioles in these plants synthesize food.
- (d) Pitcher: The leaves of the pitcher plant are modified into pitcher-like structures, which contain digestive juices and help in trapping and digesting insects.

Class XI Chapter 5- Morphology of Flowering Plants

Biology

#### **Question 13:**

Define the term inflorescence. Explain the basis for the different types of inflorescence in flowering plants.

#### Answer

Inflorescence is the manner in which the flowers are arranged on the flowering axis. During the flowering season, the vegetative apex of the stem gets converted into a floral meristem. Based on whether the floral axis continues to grow or end in a flower, inflorescence is classified into racemose and cymose. In racemose inflorescence, the floral axis continues to grow and produces flowers laterally. On the other hand, in cymose inflorescence, the main axis terminates into a flower. Hence, it is limited in growth.

#### **Question 14:**

Write the floral formula of an actinomorphic bisexual, hypogynous flower with five united sepals, five free petals. Five free stamens and two united carpals with superior ovary and axile placentation.

#### Answer

The floral formula of the described flower is represented as:

$$\bigoplus \ \ \bigcap^{\bullet} K_{(5)} \ C_5 \, A_5 \, \underline{G}_{(2)}$$

Actinomorphic flowers are represented by the symbol  $\oplus$ .

A bisexual flower is indicated by

The calyx contains five united sepals which can be represented as  $K_{(5)}$ .

The corolla consists of five free petals and it represented as C<sub>5</sub>.

The androecium consists of five free stamens and is represented by  $A_5$ .

The gynoecium consists of a superior ovary with two united carpels and axile placentations, which can be represented as  $\underline{G}_{(2)}$ .

# **Question 15:**



## Class XI

# Chapter 5– Morphology of Flowering Plants

Biology

Describe the arrangement of floral members in relation to their insertion on thalamus?

Answer

Based on the position of the calyx, corolla, and androecium (with respect to the ovary on the thalamus), the flowers are described as hypognous, perigynous, and epigynous.

In hypogynous flowers, the ovary occupies the highest position on the thalamus while other floral parts are situated below it. In such flowers, the ovary is superior e.g., China rose, mustard etc.

In perigynous flowers, the ovary is situated at the centre and other floral parts are arranged on the rim of the thalamus. The ovary here is said to be half inferior e.g., plum, rose, peach

In epigynous flowers, the thalamus grows around the ovary fusing with its wall. The other floral parts are present above the ovary. Hence, the ovary is said to be inferior e.g., flowers of guava and cucumber.