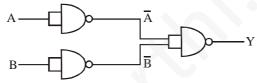


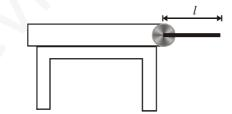
CBSE PMT - 2007 MAINS

PHYSICS

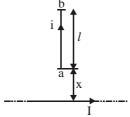
- 1. (a) How many photons of wavelength 439 nm should strike on a perfectly reflecting surface in 1 second so that it may exert a force of 10N?
 - (b) Can water be boiled without heating?
- 2. (a) Equation for two waves is given as $y_1 = a \sin(\omega t + \phi_1)$, $y_2 = a \sin(\omega t + \phi_2)$. If amplitude and time period of resultant wave does not change then calculate $(\phi_1 \phi_2)$.
 - (b) A solid sphere of radius a having charge q is placed inside spherical shell of inner radius r, outer radius R.
 - Find potential at distance x, where r < x < R.
- 3. (a) Prove that for a monoatomic gas ratio of specific heat $\gamma = 5/3$
 - (b) Give the truth table of the following



- **4.** (a) Write the difference between nuclear force and coulombic force.
 - (b) An airplane is moving horizontally with speed of 100 m/sec at height of 2000 m from ground. A small object is detached from it and strikes the ground. Calculate the angle from vertical with which it strikes the ground.
 - (c) Which of the following quantities have same dimensional formula? Angular momentum, impulse, energy, torque, force and moment of inertia.
- **5.** (a) From a table, a rod is hinged as shown in the figure. When the support is withdrawn calculate the acceleration of center of mass.



- (b) There are two wires each produces frequency of 500Hz. By what percentage tension in one wire is increased so that 5 beats per second can be heard?
- **6.** (a) Find the force on conductor carrying current *i* as shown the figure.



(b) A conducting cone is given charge q. How will the charge density and electric potential varies at different points of cone?



CBSE-PMT - 2007 MAINS SOLVED PAPER

- 7. (a) When 4 amp current flows through battery from positive to negative terminal potential difference is 12V obtained, when 2 amp current passes from negative to positive terminal of the battery potential difference 9V is obtained, calculate emf and internal resistance of the battery.
 - (b) A small pulley of radius 20 cm and moment of inertia 0.32 kg m² is used to hang a 2kg mass with the help of a massless string. If this load is released then calculate acceleration of the block.



- 8. (a) Capacitance of 6μF is charged by 6V battery. Now it is connected with inductor of 5mH. Find current in inductor when 1/3rd of total energy is magnetic.
 - (b) An object is thrown vertically upward with some speed. It crosses two points p, q which are separated by h metre. If t_p is the time between p and highest point and coming back and t_q is the time between q and highest point and coming back, relate acceleration due to gravity t_p , t_q and h.
- 9. (a) Two coils m & n having 10 turns and 15 turns respectively are placed close to each other. When 2A current is passing through coil m, then flux linked in coil n is 1.8×10^{-4} Weber per turn. If 3A current is passed through coil n then, calculate the flux linked per turn of coil n.
 - (b) A string having tension 360N and mass /length = $4 \times 10^{-3} \text{kg/m}$. It produces two consecutive resonant frequencies with a tuning fork, which are 375 Hz and 450 Hz. Find mass of string.
- 10. (a) In photoelectric effect a photon of wavelength 3300Å is incident on metal surface of work function 2.5eV. Now emitted electrons enter in a transverse magnetic field 6.7×10⁻⁶ T and turn in a circular path of radius 50 cm. Calculate charge of electron from the given data?
 - (b) If temperature and magnetic field applied across paramagnetic substance are tripled, how many times intensity of magnetization of substance will change?

CHEMISTRY

- 11. (i) Two silver rods are dipped in 1M HCl and 1M HNO₃. In which of the two acids will the silver rods dissolve under standard conditions? Given: $E_{Ag/Ag^+}^0 = -0.79 \text{ volt}$, $E_{NO_3^-/NO}^0 = +0.96 \text{ volt}$.
 - (ii) A 0.1M acetic acid solution ionizes to 1.2%. What is its K_a?
- **12.** (i) Why NH₃ is more soluble in water than PH₃?
 - (ii) Why BH₃ dimerizes but BF₃ does not?
 - (iii) The complex K[PtCl₃C₂H₄] has 3 chlorine atoms bonded to platinum. Why is the chlorine atom lying opposite to ethene have higher bond length?
- **13.** (i) An electron in which orbit of lithium will have same energy as an electron in the second orbit of hydrogen?



2007-3

(ii) $I_2 + CH_3COCH_3 \xrightarrow{H^+} CH_3COCH_2I + HI$. For the reaction, Rate = $K[CH_3COCH_3]^I[H^+]^I$.

What is the order of the reaction with respect to I_2 ? Also give the total order.

[I₂] Mol/ltr 3×10^{-3}

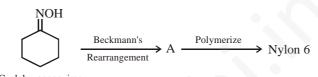
[CH₃COCH₃] Mol/ltr 2.5×10^{-2}

[H⁺] Mol/ltr 1.5×10^{-3}

Rate Mol/ltr sec 2×10^{-2}

Also find the value and unit of the rate constant from the data given above.

- (iii) For a photoelectron, the frequency is given by the expression $v = 3.3 \times 10^{15} \left(\frac{1}{2^2} \frac{1}{n^2} \right)$. If the wavelength of the photoelectron is 6600Å, what will be the value of 'n'?
- **14.** (i) Complete the reaction given below



- (ii) Identify which of the following given compounds is optically active?
 - (a) 2-chloro 3-methyl pent -1, 4-diene
- (b) 3-methyl 3-hydroxy pentanol
- (c) 2-chloro 2-methyl butane
- (iii) Convert:

(a)
$$Ph - C \equiv CH \longrightarrow Ph - C - CH_3$$
 (b) $Ar - NH_2 \longrightarrow ArNC$

(b)
$$Ar - NH_2 \longrightarrow ArNC$$

- (iv) An alkene C_4H_8 reacts with HBr both in the presence and absence of peroxides to give the same product. Identify the alkene.
- 15. (i) $C_A H_{10}O$ is produced on reaction of an alkane with H_2O/H_2SO_4 , which is not resolvable into optical isomers. Identify the compound?
 - (ii) Make two possible dipeptides from the amino acids given below:

$$\rm NH_2-(CH_2)_5-CH-COOH$$
 and $\rm NH_2-CH-(CH_2)_3-COOH$ $\rm NH_2$ $\rm COOH$

- (iii) The amino acid alanine when kept in a solution with pH less than its isoelectric point it coagulates at the cathode and if pH is greater than isoelectric point it coagulates at anode. Explain this phenomenon.
- (iv) Which out of 1-Butene and 2-Butene react easily with Br₂ in CS₂ and why?
- **16.** (i) Why 1-Butyne gives sodium salt with NaNH₂ but 2-butyne does not?
 - (ii) Draw the structures for DNA purines?
- 17. (i) For 0.5 M H_2SO_3 solution $K_{a_1} = 1.8 \times 10^{-2}$ and $K_{a_2} = 8.3 \times 10^{-5}$. Find the concentrations of H^{+},HSO_{3}^{-} and SO_{3}^{2-} ?
 - (ii) N_2O_4 dissociates with a degree of dissociation as 0.4. Establish $K\chi$. Relation between $K\chi$ and Kpand the value of K_p . Given total pressure = 1 atm and T = 315 K.
 - (iii) 1 Mole of nitrogen and 4 mole of hydrogen react to form ammonia in a 20 litre vessel. 10 litres of water are added and the vessel properly shaken. What will be the pressure of the residual gases?

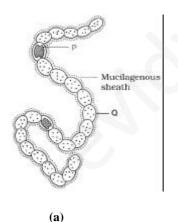


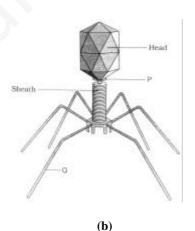
CBSE-PMT - 2007 MAINS SOLVED PAPER

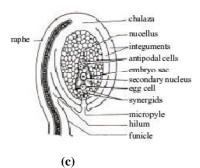
- **18.** (i) Why is F_2 more reactive than Cl_2 ?
 - (ii) Why is CrO_4^{2-} more oxidizing than MoO_4^{2-} ?
 - (iii) Out of (SiH₃)₂O and (CH₃)₂O which is more basic and why?
- The empirical formula of an insoluble compound is PtCl₂.(NH₃)₂. On churning this compound with 19. AgNO₃ we get [Pt(NH₃)₄]Cl₂ and Ag₂[PtCl₄]. What will be the molecular formula of the compound
 - (ii) Out of trimethyl amine and triethyl phosphine, which one has higher dipole moment?
- **20.** (i) Why PO_4^{3-} ions exist but NO_4^{3-} ions don't?
 - (ii) Why B_2 is paramagnetic but C_2 is not?
 - (iii) For a octahedral fields splitting $\Delta_0 > P$ when the pairing energy is less and $\Delta_0 < P$ when pairing energy is higher. Explain the spin magnetic moments acquired by d⁵ and d⁶ configurations of metal ions in this field.

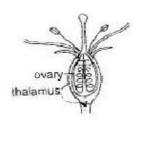
BIOLOGY

- 21. Write the location and function of the following
 - (a) Cytoskeleton
 - (c) Synergid
 - (e) Centromere
- 22. Refer the following diagrms (a) to (e):
- (b) Phytol chain
- (d) Sieve tube element









(d)



(e)



2007-5

- (a) What is shown in diagram (a)? What are (P) and (Q)?
- (b) Tell whether the diagram (b) is T₁-phage or T₂-phage? What are (P) and (Q)?
- (c) Which type of ovule is shown in diagram (c)? Give one reason.
- (d) What is the type of flower called given in diagram (d)? Give examples of such flower.
- (e) Which type of aestivation is shown in (e)? Give examples?
- 23. Write down the types of placentation, inflorescence and fruit of the following
 - (a) Pea

(b) Coriander

(c) Wheat

- (d) Sunflower
- (e) Mustard

Eichhomia

- **24.** Differentiate between the following [Give one important difference]
 - Culm and Caudex

- (b) Slime moulds and Fungi
- Cyathium and Hypanthodium
- (d) Biological magnification and eutrophication
- White rust and Brown rust.
- 25. Match the column-I and Column-II:

Column-I

Column-II Neurospora

- (a) Jacob and Monod
- (b) One gene one enzyme hypothesis
- (c) Griffith
- (d) Temin and Baltimore
- (e) DNA polymerase

Marsilea

- Operon (ii)
- (iii)
- Reverse Transcriptase (iv) Okazaki fragments
- Transformation
- (vi) Transduction
- (vii) Conjugation

Usnea

26. Fill in the blanks with suitable words given in boxes:

Coralloid root

(b) Select one SDP and one LDP from following plants Chrysanthemum, Rice, Spinach, Barley, Radish

		Maisiica	Coranoid 100t	Ushca		Elemonna		
		Monoecious		Pneumatophores	Geitonogamy	Cycas		
		Pinus	Dioecious	Vivipary	Xenogamy	Oscillatoria		
	(a)	Rhizophora has bothand						
	(b)	Aquatic plants are(Pteridophyte) and						
		(Angiosperm)						
	(c)	Plant bearing both male and female flowers is calledand the pollination between						
		different flowers of the same plant is called						
	(d)							
27.	(a)	•						
	(b)	8						
		(i) Lycopodium and Equisetum						
		(ii) Selaginella and Pteris.						
		(iii) Dryopteris and Pteridium.						
	(c)	<i>ce</i> , ,						
28.		ll in the blanks						
	(a)	Mutation can be defined asvariation.						
	(b)							
	(c)	1 , , , , , , , , , , , , , , , , , , ,						
	(d)	When both alleles of a gene are expressed it is						
	(e)	Gene, which is most frequent istype.						
29.			ered photoperiodism					
			OD I IDDC					

(c) Who gave the term 'Phytochrome'? Give one specific feature of phytochrome.



CBSE-PMT - 2007 MAINS SOLVED PAPER

30. Match the Column-I and Column-II

Column-I

- (a) Indian Rhinoceros
- (b) Acid rain
- (c) Somaclonal variations
- (d) Protoplasm fusion
- (e) Biopiracy

Column-II

- (i) Extinct
- (ii) Endangered
- (iii) Gir forest
- (iv) Corbett National Park
- (v) CFC
- (vi) Nitrogen oxide
- (vii) Sulphur oxide
- (viii) PEG
- (ix) Mutation
- (x) Tumeric

- 31. Differentiate between
 - (a) Habitat and Niche

- b) Flora and Vegetation
- **32.** Answer the following question:
 - (a) Apart from CO₂, name other green house gases
 - (b) What is the type of movement of twiner and opening of flower?
- 33. Three groups of baby mice



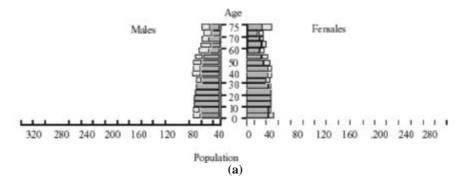
(a) kept on complete diet

- (b) fed basal diet without nutrient to be tested
- (c) basal diet + carotene by feeding carrots

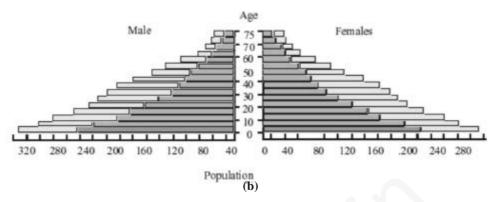
34. Out of following animals – answer the questions.

Whale, Earthworm, Bat, Starfish, Scorpion, Honey bee, Peafowl.

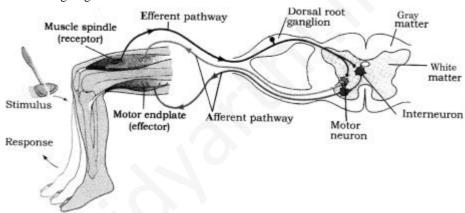
- (a) Which animal is different from rest of animals?
- (b) How many of these are poisonous, which class they belong to?
- (c) Which animals belong to same class?
- (d) Which animals are only representatives of their phylum?
- (e) Which of the following have 3 ear ossicles. Name the ossicles in the order of sound transmission.
- 35. The following diagrams represent Age-Sex pyramid of (a) developed (b) developing nation.



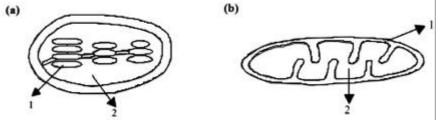
2007-7



36. Refer the following diagram:



- (a) What kind of reflex is it?
- (b) Where is it striking?
- (c) List the errors in the above diagram?
- **37.** (a) Nictitating membrane and Vermiform appendix are examples of which type of organs.
 - (b) Define vestigial organs
 - (c) Which of the following four can be categorised in the same category? Out of coccyx, mammary glands muscles of external ear and opacity of eye due to cataract are these 4 in same categories.
- **38.** Refer the following diagrams (a) and (b)



Write the functions of (1) and (2) in each diagram.

39. In photorespiration, RuBP is oxidized to form glycolate and glycerate. Glycolate enters the PCO cycle to regenerate glycerate. Draw a flow diagram of photorespiration to show different intermediates and the cell organelles involved.

CBSE-PMT - 2007 MAINS SOLVED PAPER

HINTS & SOLUTIONS

(a) Let n photons strike on the surface per second. Then the force exerted by the photons, 1. $F = n (\Delta p)$

Where $\Delta p = \text{chnage in momentum per second}$

$$\Delta \overrightarrow{p} = \overrightarrow{p_i} - (-\overrightarrow{p_f}) = \overrightarrow{p_i} + \overrightarrow{p_f}$$

$$|\overrightarrow{\Delta p}| = 2p_i = 2 \times \frac{h}{\lambda}$$
 $(: |\vec{p}_i| = |\vec{p}_f|)$

$$\left(\because \left|\vec{p}_{i}\right| = \left|\vec{p}_{f}\right|\right)$$

$$\therefore F = n. \times \frac{2h}{\lambda} \text{ or, } n = \frac{F\lambda}{2h}$$

Here, F = 10 N, λ = 439 nm = 439 \times 10 $^{-9}$ m, h = 6.625 \times 10 $^{-34}$ Js

Putting all these values, we get n = $\frac{10 \times 439 \times 10^{-9}}{2 \times 6.625 \times 10^{-34}} = 3.313 \times 10^{27}$.

- (b) Water can be boiled without supplying heat if it is kept inside a closed vessel and increasing the pressure on its surface such as water in a pressure cooker and also it can be boiled if pressure is reduced in a vessel containing water.
- (a) Here, $A_1 = a$, $A_2 = a$ and A = a

We have,

$$A = A_1^2 + A_2^2 + 2A_1A_2\cos(\phi_1 - \phi_2)$$

or, $a^2 = a^2 + a^2 + 2a.a\cos(\phi_1 - \phi_2)$
or, $a^2 = 2a^2 + 2a^2\cos(\phi_1 - \phi_2)$
or, $a^2 = 2a^2 [1 + \cos(\phi_1 - \phi_2)]$

or,
$$a^2 = a^2 + a^2 + 2a \cdot a \cos(\phi_1 - \phi_2)$$

or,
$$a^2 = 2a^2 \left[1 + \cos(\phi_1 - \phi_2)\right]$$

or,
$$\frac{1}{2} = 1 + \cos(\phi_1 - \phi_2)$$
 or, $\cos(\phi_1 - \phi_2) = -\frac{1}{2} \implies \phi_1 - \phi_2 = 120^\circ$

(b) Let the point at a distance x be P.



Then the potential at P is given by $V = V_1 + V_2 + V_3$

where, $V_1 = \text{potential at P due to the solid sphere} = \frac{Kq}{r}$

 V_2 = potential at P due to the inner surface of the shell = $\frac{K(-q)}{x}$

 V_3 = potential at P due to the outer surface of the shell = $\frac{Kq}{R}$

$$\therefore V = \frac{Kq}{x} + \frac{K(-q)}{x} + \frac{Kq}{R} = \frac{Kq}{R}$$



2007-9

3. (a) The ratio of specific heats, γ is given by

 $\gamma = 1 + \frac{2}{n}$, where n is the degree of freedom. We know that the degree of freedom of a molecule is the

number of independent ways in which it can have energy. Also, a monoatomic molecule can move linearly but can't rotate, so it can have energy along three directions viz. x, y and z axes only.

 \therefore For a monoatomic gas, n = 3.

Hence,
$$\gamma = 1 + \frac{2}{n} = 1 + \frac{2}{3}$$
 or, $\gamma = \frac{5}{3}$ (proved)

(b) From the figure the Boolean expression is $Y = \overline{(A.B)}$

After simplification, we get

$$Y = A + B$$
 (: $\overline{A.B} = \overline{A} + \overline{B}$ by absorptive law of Boolean algebra)

:. The truth table is as given below:

In	puts	Out put				
A	В	Y				
0	0	0				
0	1	1				
1	0	1				
1	1	1				

4. (a) The differences between nuclear force and coulombic force are tabulated below:

Nuclear Force

- 1. The force acting between the constituent particles of an atom is called nuclear force.
- 2. It is charge indpendent.
- 3. It is a short-range force.
- It does not obey the inverse square law but it obeys inverse law of rⁿ where n is a very large number.
- 5. It is stronger than coulombic force

Coulombic Force

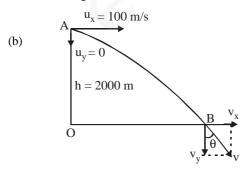
The force acting between two charged particles is called coulombic force.

It is charge dependent.

It is a short as well as a long range force.

It obeys the inverse square law of distance.

It is weaker than nuclear force.



Let θ be the required angle. Then $\tan \theta = \frac{v_x}{v_y}$

Where, v_x = horizontal component of velocity when the object strikes the ground at B $= u_x + a_x t = u_x \qquad (\because a_x = 0)$ = 100 m/s

 $v_v = \text{vertical component of velocity at B} = u_v + a_v t = \text{gt}$ $(\because u_v = 0, a_v = + g)$

CBSE-PMT - 2007 MAINS SOLVED PAPER

But
$$h = u_y t + \frac{1}{2} a_y t^2 = \frac{1}{2} g t^2 \implies t = \sqrt{\frac{2h}{g}}$$

$$\label{eq:vy} \therefore \ v_y = g \times \sqrt{\frac{2h}{g}} = \sqrt{2gh} \ = \sqrt{2 \times 10 \times 2000} \ = 200 \ ms^{-1}.$$

$$\therefore \tan \theta = \frac{v_x}{v_y} = \frac{100}{200} = \frac{1}{2}$$

$$\therefore \ \theta = \tan^{-1}\left(\frac{1}{2}\right)$$

(c) Clearly,

[Angular momentum] = $[ML^2T^{-1}]$

 $[Impulse] = [MLT^{-1}]$

 $[Energy] = [ML^2T^{-2}]$

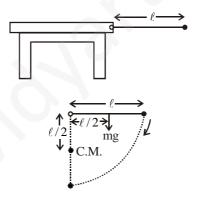
 $[Torque] = [ML^2T^{-2}]$

[Force] = $[MLT^{-2}]$

[Moment of Inertia] = $[ML^2]$

Hence, the dimensional formulae of energy and torque are same.

5. (a) When the support is withdrawn, the rod will rotate about the axis passing through the hinged point.



Torque acting on the rod about the axis of rotation = $mg\left(\frac{\ell}{2}\right)$

Also, Torque = I α , where I = moment of of inertia of the rod about the axis of rotation = $\frac{m\ell^2}{3}$

If a_{cm} be the acceleration of the centre of mass, then $\alpha = \frac{a_{cm}}{(\ell/2)}$

$$\therefore \ mg\bigg(\frac{\ell}{2}\bigg) = I\alpha \ \text{or,} \ \frac{mg\ell}{2} = \frac{m\ell^2}{3} \times \frac{a_{cm}}{\ell/2} \ \text{or} \ \frac{mg\ell}{2} = \frac{2m\ell^2.a_{cm}}{3\ell}$$

$$\Rightarrow \ a_{cm} = \frac{3g\ell^2}{4m\ell^2} = \frac{3g}{4m} m s^{-2} = \frac{3\times10}{4m} m s^{-2} \qquad \qquad \therefore \ a_{cm} = \frac{15}{2m} m s^{-2} \ ,$$

where m is the mass of the rod.

2007-11

(b) We know that

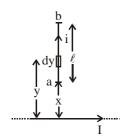
 $n \propto \sqrt{T}$, where n = frequency and T = tension in the wire.

or, $n = KT^{1/2}$, where K is the constant of proportionality.

or, $\frac{\Delta T}{T} = 2\left(\frac{\Delta n}{n}\right)$, where ΔT is change in tension and Δn change in frequency.

or, % change in tension = $\frac{\Delta T}{T}$ = ×100 = $2\left(\frac{\Delta n}{n}\right)$ ×100 = $\frac{2\times5}{500}$ ×100 = 2

6. (a)



Let us consider a current element dy at a distance y from the wire carrying current I. The magnetic field acting on the current element due to infinitely long conductor,

$$B = \frac{\mu_0}{2\pi v}$$

 \therefore Force acting on dy length, dF = idyB

Now, total force acting on the conductor of length (ℓ) ,

$$F = \int\limits_{x}^{(x+\ell)} i dy \\ B = \int\limits_{x}^{(x+\ell)} \frac{\mu_0 I}{2\pi y} \\ i dy = \frac{\mu_0 I i}{2\pi} \\ = \int\limits_{x}^{(x+\ell)} \left(\frac{1}{y}\right) \! dy \\ = \frac{\mu_0 I i}{2\pi} \\ = \left[\ell n y\right]_{x}^{(x+\ell)}$$

$$=\frac{\mu_0 \mathrm{Ii}}{2\pi} = \left[\ell \mathrm{n}(\mathrm{x} + \ell) - \ell \mathrm{n}(\mathrm{x})\right] = \frac{\mu_0 \mathrm{Ii}}{2\pi} = \left[\ell \mathrm{n} \frac{(\mathrm{x} + \ell)}{\mathrm{x}}\right]$$

or,
$$F = \frac{\mu_0 Ii}{2\pi} = \ell n \left(1 + \frac{\ell}{x} \right)$$

(b) We know that, Charge density $\sigma = \frac{q}{4\pi r^2}$ or, $q = (4\pi r^2).\sigma$.

Also, the potential on the surface of a conductor of any configuration is constant,

i.e.
$$\frac{q}{4\pi\epsilon_0 r} = constant$$
 or, $\frac{1}{4\pi\epsilon_0} \cdot \frac{(4\pi r^2) \cdot \sigma}{r} = constant$ or, $r.\sigma = constant$

or,
$$\sigma = \frac{\text{constant}}{r} \implies \sigma \propto \frac{1}{r}$$

Hence, the charge density varies inversely with distance but potential remains constant.

CBSE-PMT - 2007 MAINS SOLVED PAPER

7. (a) First case

In this case, the battery is being charged.

V = E + ir, where E = emf of battery and r = internal resistance of the battery or, 12 = E + 4r

Second case

In this case, the battery is being discharged.

 \therefore V = E - ir or, 9 = E - 2r Subtracting (2) from (1), we get

 $3 = 6r \implies r = \frac{3}{6} = \frac{1}{2} = 0.5\Omega$

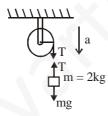
Putting this value of r in (1), we get 12 = E + (0.554) or, E = 10 V

 \therefore E = 10V and r = 0.5 Ω .

(b) Considering the rotational motion of the pulley,

we get
$$T.r = I\alpha$$
 or, $Tr = I\left(\frac{a}{r}\right)$

Where, a is the linear acceleration of the pulley in downward direction.



$$T = \frac{Ia}{r^2} \qquad \dots (1)$$

Now, considering the motion of the mass m (= 2kg), we get mg - T = ma

or,
$$mg - \frac{Ia}{r^2} = ma$$
; from (1)

or,
$$ma + \frac{Ia}{r^2} = mg$$
 or, $a\left(m + \frac{I}{r^2}\right) = mg \implies a = \frac{mg}{\left(m + \frac{I}{r^2}\right)}$

Putting the values of m, g, I and r, we get

$$a = \frac{2 \times 10}{\left[2 + \frac{0.32}{(0.2)^2}\right]} = \frac{20}{2 + 8} \text{ms}^{-2} = \frac{20}{10} \text{ms}^{-2} \therefore 2 \text{ms}^{-2}$$

8. (a) Energy of capacitor,
$$E_C = \frac{1}{2} \times CV^2 = \frac{1}{2} \times (6 \times 10^{-6}) \times (6)^2 = 108 \times 10^{-6} \text{ J}$$

When the capacitor is connected to the inductor, the magnetic energy, $E_B = \frac{1}{2} Li^2$

or,
$$E_B = \frac{1}{3} \times (5 \times 10^{-3}) \times i^2 = (2.5 \times 10^{-3}) i^2$$

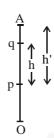
2007-13

According to question, $E_B = \frac{1}{2} \times E_C$ or, $(2.5 \times 10^{-3}) i^2 = \frac{1}{3} \times 108 \times 10^{-6}$

or,
$$i^2 = \frac{108 \times 10^{-6}}{3 \times 2.5 \times 10^{-3}} = \frac{43.2 \times 10^{-3}}{3} = 14.40 \times 10^{-3} = 144 \times 10^{-4}$$

$$\therefore$$
 i = $\sqrt{144 \times 10^{-4}}$ A or, i = 12×10^{-2} A.

(b) Let A be the highest point and h' the distance between the point p and A. Here, t_p = time taken in going from p to A and again from A to p



 $\therefore \quad \text{time taken in coming from A to p} = \frac{t_p}{2}.$

Similary, time taken in falling from A to $q = \frac{t_q}{2}$.

Now, h' =
$$\frac{1}{2}g\left(\frac{t_p}{2}\right)^2 = \frac{gt_p^2}{8}$$
(i)

and
$$h' - h = \frac{1}{2}g\left(\frac{t_q}{2}\right)^2 = \frac{gt_q^2}{8}$$
(ii)

Subtracting (ii) from (i), we get $h = \frac{gt_p^2}{8} - \frac{gt_q^2}{8} = \frac{g}{8}(t_p^2 - t_q^2)$ or, $g = \frac{8h}{t_p^2 - t_q^2}$

which is the required relation.

9. (a) For the coil n, we have $15 \times \phi_n = MI_m$ or, $15 \times 1.8 \times 10^{-4} = M \times 2$

$$M = 13.5 \times 10^{-4} \,\text{H}$$

For the coil m, we have $10 \times \phi_m = MI_n$ or, $\phi_m = \frac{MI_n}{10} = \frac{13.5 \times 10^{-4} \times 3}{10} = 40.5 \times 10^{-5} \, Wb$.

(b) We know that the velocity of transverse wave in a string of mass per unit length μ and tension T is given by

$$v = \sqrt{\frac{T}{\mu}} = \sqrt{\frac{360}{4 \times 10^{-3}}} = 3 \times 10^2 \text{ m/s} = 300 \text{ m/s}$$

 \because The string produces two consecutive resonant frequencies 375 Hz and 450 Hz with a tuning fork.

CBSE-PMT - 2007 MAINS SOLVED PAPER

We have
$$n \frac{v}{2\ell} = 375$$
 ...(i)

and
$$(n+1) \frac{v}{2\ell} = 450$$
(ii)

where n is an integer

Substracting (i) from (ii), we get (n + 1 - n). $\frac{v}{2\ell} = 75$ or, $\frac{v}{2\ell} = 75$ or, $\frac{300}{2\ell} = 75$

∴ Mass per unit length (μ) = 4×10^{-3}

or,
$$\frac{m}{\ell} = 4 \times 10^{-3}$$
 or, $m = 4 \times 10^{-3} \times \ell = 4 \times 10^{-3} \times 2$

 $\therefore m = 8 \times 10^{-3} \text{ kg.}$

10. (a) Here, wavelength (λ) of photon = 3300 Å = 3300 \times 10 $^{-10}$ = 3.3 \times 10 $^{-7}$ m. work function (ϕ) of the surface = 2.5 eV = 2.5 × 1.6 × 10⁻¹⁹ J = 4.0 × 10⁻¹⁹ J

Energy of incident photon = $\frac{hc}{\lambda} = \frac{6.625 \times 10^{-34} \times 3 \times 10^8}{3.3 \times 10^{-7}} J = 6.02 \times 10^{-19} J$

By Einstein's equation of photoelectric effect, we have $E = \phi + T_{max}$

or,
$$T_{max} = E - \phi = 6.02 \times 10^{-19} - 4.0 \times 10^{-19} J = 2.02 \times 10^{-19} J$$

Now, as the emitted electrons enter a magnetic field and turn in a circular path, the radius of the path

$$R = \frac{\sqrt{2m(T_{max})}}{qB} \implies q = \frac{\sqrt{2m(T_{max})}}{RB}$$

Putting the values of m, R, B and T_{max}, we get

$$q = \frac{\sqrt{2 \times 9.1 \times 10^{-31} \times 2.02 \times 14^{-19}}}{50 \times 10^{-2} \times 6.7 \times 10^{-6}} \text{ coulomb} = \frac{6.04 \times 10^{-25}}{3.35 \times 10^{-6}} \text{ coulomb} = 1.8 \times 10^{-19} \text{ C (approx.)}$$

(b) We have, from Curie's law, $I \propto \frac{B}{T}$

where, I = intensity of magnetization, B = magnetic field, T = absolute temperature

when B and T are tripled, the new intensity of magnetization, $I' \propto \frac{3B}{3T} \propto \frac{B}{T}$

So, intensity of magnetization will not change

Chemistry

11. (i) Less reactive metals like Ag oxidise more readily in HNO₃ than HCl because HNO₃ behaves as an oxidising acid while HCl as non-oxidising acid.

$$Ag + 2HNO_3$$
 (dil) $\longrightarrow AgNO_3 + NO_2 + H_2O$

Further if we calculate E_{cell}° for the reaction. we get

$$\begin{split} &E_{cell}^{\circ}=E_{cathode}-E_{anode}=+\,0.96-(-0.79)=+\,1.75\,volt.\\ &From the \ relation\ \Delta G=-nFE^0,\ we \ found\ \Delta G\ to\ be\ negative. \end{split}$$

Since the E_{cell}° is +ve, thus the reaction would be spontaneous under standard condition.

2007-15

$$(\Delta G = -nFE)$$

- (ii) Given $\alpha = \frac{1.2}{100} = 0.012$ and C = 0.1 M
- (i) Intermolecular hydrogen bonding is found in NH₃ which increases its solubility whereas as hydrogen bonding does not found in PH₃ which make it less soluble.
 - (ii) BF₃ is a monomeric covalent species. They do not dimerize like BH₃ because the lone pairs on the halogens can interact with the vacant p orbital on boron due to which the electron deficiency of the central boron is satisfied whereas this property is not seen in BH₃.
 - (iii) The carbon atoms are approximately equidistant from the platinum atom and the distance from the midpoint of the C C bond to the plantinum atom is 2.022 Å. The C C distance, 1.375 (4) Å, is 0.038

Å longer than the value found in free ethylene, indicating some $d\pi - p\pi^*$ back-bonding from the platinum atom to C_2H_4 . Back-bonding is also indicated by a bending of the four hydrogen atoms away from the platinum atom. The carbon atoms are at an average distance of 0.164 Å from the plane of the four hydrogen atoms, and the angle between the normals to the methylene planes (the α angle) is 32.5°. Both the magnitude of α and the C-C bond lengthening are considerably smaller in Zeise's salt

13. (i) For H-like particles energy of electron in nth shell.

$$E_n = -\frac{1312Z^2}{n^2} kJ \text{ mol}^{-1}$$

$$\therefore \text{ Energy in IInd orbit of hydrogen } = -\frac{1312 \times 1^2}{2^2} \text{kJ mol}^{-1} = -\frac{1312}{4} \text{kJmol}^{-1}$$

and for Li⁺⁺,
$$E_n = -\frac{1312 \times 3^2}{6^2} = \frac{-1312}{4} \text{ kJ mol}^{-1}$$

Therefore if the electron is in sixth orbit of Li⁺⁺, energy would be same.

(ii) As the rate law expression does not involve the concentration of I₂ therefore order of reaction w.r.t
 I₂ is 0.

As given in the expression that Rate = $k[CH_3COCH_3][H^+]$

Now substitute the values in the expression.

$$2 \times 10^{-2} = k[2.5 \times 10^{-2}][1.5 \times 10^{-3}]$$

(iii) Given
$$v = 3.3 \times 10^{15} \left(\frac{1}{2^2} - \frac{1}{n^2} \right)$$

$$\lambda = 6600 \text{ Å} = 6600 \times 10^{-10} \text{ meter and } v = \frac{c}{\lambda}$$

$$\frac{c}{\lambda} = 3.3 \times 10^{15} \left(\frac{1}{2^2} - \frac{1}{n^2} \right) \Rightarrow \frac{3 \times 10^8}{6.6 \times 10^{-7}} = 3.3 \times 10^{15} \left(\frac{1}{4} - \frac{1}{n^2} \right) \Rightarrow 0.138 = \frac{1}{4} - \frac{1}{n^2}$$

$$\Rightarrow \frac{1}{n^2} = \frac{1}{4} - \frac{138}{1000} = \frac{1000 - 552}{4000} = \frac{448}{4000}$$

$$\Rightarrow$$
 n² = $\frac{4000}{448}$ \Rightarrow n = $\frac{63.24}{21.16}$ = 2.988 \approx 3



CBSE-PMT - 2007 MAINS SOLVED PAPER

14. (i) Caprolactum on heating with traces of water gives ∈ -amino caproic acid which is mono-carboxylic amino acid containing six carbon atoms. This polymerises to give nylone-6.

$$(\begin{array}{c} H \\ \downarrow \\ N \\ \hline \end{array}) \xrightarrow{H_2O} H_2N - (CH_2)_5 - COOH \xrightarrow{\Delta} \frac{\Delta}{-H_2O} + NH - (CH_2)_5 - C\frac{1}{J_n}$$

Nylon-6 Amino caproic acid Nylon-6

(ii) (a) 2-chloro 3 methyl pent-1, 4 diene is optically active as it contains chiral carbon atom.

$$\begin{array}{c} \operatorname{Cl} \\ \operatorname{H}_2\operatorname{C} = \operatorname{C} - \operatorname{CH} - \operatorname{CH} = \operatorname{CH}_2 \\ \operatorname{CH}_3 \end{array}$$

Note: - A Chiral carbon atom is attached to four different atoms or groups.

(b) This compound is also optically active due to the presence of chiral carbon atom.

$$\begin{array}{c} \operatorname{CH_3} \\ | \\ \operatorname{CH_3} - \operatorname{CH_2} - \operatorname{C}^* - \operatorname{CH_2} - \operatorname{CH_2OH} \\ | \\ \operatorname{OH} \end{array}$$

(c) This compound is not optically active as it does not any chiral carbon atom.

$$CI$$
 $H_3C - C - CH_2 - CH_1$
 CH_3

(b) **Carbylamine reaction**: – When a primary amine reacts with chloroform and alcoholic KOH give isocyanides or carbylamines which have unpleasant smell.

$$Ar - NH_2 + CHCl_3 + 3KOH (alc.) \xrightarrow{\Delta} Ar - N = C + 3HCl + 3H_2O$$
Aryl carbyl amine

(iv) As the given alkene is a symmetrical alkene thus, addition of HBr to it does not follow Markovnikoff's rule hence the product formed would be same in both cases i.e. in presence of peroxide and in absence of peroxide.

15. (i) The formula suggest that the compound is
$$CH_3 - C - OH_3$$

$$CH_3$$

$$CH_3$$

i.e. a tertiary alcohol therefore alkane from which it is formed must be

2007-17

$$\begin{array}{ccc} CH_3 & CH_3 \\ CH_3 - CH & \xrightarrow{H_2O/H_2SO_4} CH_3 - CH - OH \\ CH_3 & CH_3 \end{array}$$

(ii) Dipeptides are formed when two molecules of α -amino acids are joined together by peptide bonds. The possible dipeptide formed from these amino acids would be

(iii) In acidic medium NH2 group acts as a base and accepts a proton.

As a result, α -amino acids exist as anion in acidic medium and hence coagulate towards negative electrode (cathode) under the influence of electric field.

In basic medium NH_3 group acts as an acid and donate a proton as a result α -amino acid exists as cation in basic medium (PH > 7) and hence coagulate towards positive electrode (anode).

(iv) The structure of 1-Butene and 2-Butene is

$$CH_3 - CH_2 - CH = CH_2$$
 $CH_3 - CH = CH - CH_3$
 $1-Butene$
 $2-Butene$

More substituted alkenes are more stable than less substituted alkenes. The more is the stability, the lesser is the reactivity.

NOTE: More substituted alkenes contain more no. of alkyl group.

16. (i) In 1-Butyne the terminal hydrogen is weakly acidic whereas in 2-Butyne, there is no such hydrogen is available. The reason is that carbon atoms of the triple bond are more electronegative due to sp hybridization. Due to greater electronegativity, the shared pair of electron of C – H bond are attracted more towards carbon than towards H atom. As a result H-atom is being less tightly held by carbon and hence can easily be removed as a proton.

$$CH_3 - CH_2 - C \equiv C - H + NaNH_2 \xrightarrow{} CH_3 - CH_2 - C \equiv C - Na + NH_3.$$
Sodium Butylide

(ii) Adenine is one of the most important organic molecules for life as we know it today. It is an integral part of DNA, RNA and ATP. DNA, as you might know, is the genetic code used for cellular life on earth.

CBSE-PMT - 2007 MAINS SOLVED PAPER

17. (i) Given,
$$H_2SO_3 \rightleftharpoons H^+ + HSO_3^ K_{a_1} = 1.8 \times 10^{-2}$$

$$\label{eq:HSO3} \text{HSO}_3^{\,-} = \longrightarrow \text{H}^+ + \text{SO}_3^{\,-} \qquad \text{K}_{a_{\,2}} = 8.3 \times 10^{-5}$$

$$\begin{array}{ccc} & H_2SO_3 & \Longrightarrow & H^+ + HSO_3^- \\ at \ t = 0 & 0.5 & \alpha & \alpha \\ at \ t_{eq} & 0.5 - \alpha & \alpha & \alpha \\ where \ \alpha = degree \ of \ dissociation \end{array}$$

Now
$$K_{a_1} = \frac{[H^+][HSO_3^-]}{[H_2SO_3]}$$

$$\therefore K_{a_1} = \frac{\alpha^2}{(0.5 - \alpha)} = 1.8 \times 10^{-2} \text{ or } \alpha^2 = 0.9 \times 10^{-2} - 1.8 \times 10^{-2} \alpha \text{ or } \alpha^2 + 1.8 \times 10^{-2} \alpha - 0.9 \times 10^{-2} = 0$$

On solving the value of α , we get $\alpha = 0.08625 \text{ mol/l}$

$$\therefore [H^{+}] = [HSO_{3}^{-}] = 0.08625 \text{ mol/l and } K_{a_{2}} = \frac{[SO_{3}^{--}][H^{+}]}{[HSO_{3}^{--}]}$$

now substitute of the value of [H⁺] and [HSO₃⁻]

in above equation, we get $8.3 \times 10^{-5} = \frac{[SO_3^{--}][0.08625]}{[0.08625]}$

$$[SO_3^{--}] = 8.3 \times 10^{-5} \text{ mol/l}$$

 t_{eq} 1 – 0.4 Total no of moles = 1 – 0.4 + 0.8 = 1.4

Now
$$K_x = \frac{\left[x_{NO_2}\right]}{\left[x_{N_2O_4}\right]}$$
 where $x_{NO_2} = \frac{0.8}{1.4}$ and $x_{N_2O_4} = \frac{0.6}{1.4}$

$$\therefore K_{x} = \left(\frac{0.8}{1.4}\right)^{2} / \frac{0.6}{1.4} = 0.76$$

$${\rm As} \ K_{\rm p} = K_{\rm x} \ (P_{total})^{\Delta n_{\rm g}} = 0.76 \times (1) = 0.76 \ {\rm atm} \qquad \qquad \cdot \cdot \cdot \ (\Delta n_{\rm g} = 2 - 1 = 1)$$

(iii)
$$N_2 + 3H_2 \rightleftharpoons 2NH_3$$

1 mole 3-mole 2 mole

i.e. 1 mole of N₂ react with 3 mole of H₂ to form 2 mole of NH₃, but the amount of H₂ taken is 4 moles thus the H_2 will be the residual gas and hence

$$P_{H_2} \times V = nRT$$

$$P_{H_2} \times 10 = 1 \times 0.0821 \times 298$$

$$P_{H_2} = 2.45 \text{ atm.}$$

Now the effective volume of the vessel occupied by H_2 gas is 20 - 10 = 10 litre

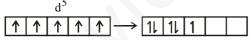
(i) F₂ is more reactive than Cl₂ because bond dissociation energy of Cl₂ is more than F₂, because of interionic repulsions present in the small atom of fluorine.

2007-19

- (ii) The most stable oxidation state of Cr is +3 and +6, whereas the stable oxidation states of Mo are +3, +4, +5 and +6, Chromium will try to pass from +6, O No to +3 oxidation state when it form Cr⁺⁺⁺ from CrO₄⁻ thus it is less stable and hence more oxidizing. Whereas Mo is much more stable and hence is less oxidizing.
- (iii) In $(SiH_3)_2O$, the Si-O bond show $P\pi-d\pi$ bonding due to which $p\pi$ electrons of O are loosely bound and ease of these electrons are much easier and hence is more basic. Whereas in $(CH_3)_2O-P\pi-d\pi$ bonding is not possible and therefore, the availability of $p\pi$ electrons is very less, hence is less basic.
- 19. (i) As on chruning the compound with AgNO₃ we get Pt(NH₃)₄ Cl₂ and Ag₂ [PtCl₄]. Thus we can expect that the complex must be a higher derivative of the compound given i.e. PtCl². (NH₃)₂. Thus the molecular formula of the compound would be

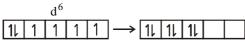
 $[Pt (NH_3)_4]^{2+}$ $[PtCl_4]^{2-}$ tetra ammineplatinum (II) tetrachloro platinum (II)

- (ii) As N is more electronegative than P therefore the electronegativity difference between C & N in (CH₃)₃N is more than the electronegativity difference between C & P in (C₂H₅)₃P thus the dipole moment of (CH₃)₃N is higher than (C₂H₅)₃P. Further, both the molecules are pyramidal due to the repulsion arises between the ethyl groups in (C₂H₅)₃P the bond angle is larger and hence lower is the dipole moment.
- 20. (i) $P(15) = 1s^2 2s^2 2p^6 3s^2 3p^3 3d^0$, $N(7) = 1s^2 2s^2 2p^3$ As P contains vacant d orbit, thus it can exceed its octet and utilize d-orbirals for multiple bonding. whereas N can not exceed its octet due to the absence of d-orbital and hence can not form NO_4^{3-} ion.
 - (ii) The Molecular orbital configuration of B_2 is $B_2 KK \sigma (2s)^2 \sigma^* (2s)^2 \pi (2p_x)^1 \pi (2p_y)^1$ As it contains two unpaired e⁻ therefore it is paramagnetic and the molecular orbital configuration of C_2 is $C_2 = KK \sigma (2s)^2 \sigma^* (2s)^2 \pi (2p_x)^2 \pi (2p_y)^2$ As it does not contains any unpaired e⁻ thus this is diamagnetic.
 - (iii) When Δ_{\circ} < P i.e. when the pairing energy is higher, then



No. of unpaired electron remain = 1 (Paramagnetic)

:. Spin magnetic moment $\mu = \sqrt{n(n+2)} = \sqrt{1(1+2)} = \sqrt{3} = 1.732$ B.M.



No. of unpaired $e^- = 0$ (Diamagnetic)

 \therefore $\mu = 0$ when $\Delta_{\circ} > P$ i.e. when the pairing energy is less then

$$\begin{array}{c|c} & d^5 \\ \hline 1 & 1 & 1 & 1 & 1 \\ \hline \end{array} \longrightarrow \begin{array}{c|c} 1 & 1 & 1 & 1 & 1 \\ \hline \end{array}$$

No. of unpaired $e^- = 5$, $\mu = \sqrt{5(5+2)} = \sqrt{35} = 5.91$ B.M.

$$\begin{array}{c|c} & d^6 \\ \hline 1 & 1 & 1 & 1 & 1 \\ \hline \end{array} \longrightarrow \begin{array}{c|c} d^6 \\ \hline 1 & 1 & 1 & 1 \\ \hline \end{array}$$

No. of unpaired $e^- = 4$, $\mu = \sqrt{4(4+2)} = \sqrt{24} = 4.89 \text{ B.M.}$

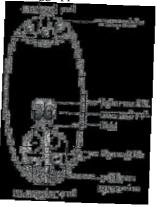
CBSE-PMT - 2007 MAINS SOLVED PAPER

Biology

- 21. (a) **Cytoskeleton:** They are extremely minute, fibrous and tubular structures which form the structural frame work inside the cell, Cytoskeletal structures occur only in eukaryotic cells. They were discovered with the help of fluorescence microscopy. Cytoskeletal structures maintain shape of the cell and its extensions, regulate oreintation and distribution of cell organelles, intra cellular transport and movement of cells. They are of three types microfilaments, intermediate filaments and microtubules.
 - (b) **Phyalol chain -** phytol chain tail in association with porphyrin (ring head) through ester linkage forms a chlorophyll molecule.

Porphyrin ring (Head)
$$H_3C$$
 III III

(c) Synergids - synergids are the part of egg apparatus which is located inside the imbryo sac.



(d) Sieve tube elements: Sive tubes are elongted tubular conducting channels of phloem. Each sieve tube is formed of several cells called sieve tube elements or members, sieve tube cells or sieve elements. Sieve tube members are placed end to end. The endwalls are generally bulged out. They may be tansverse or oblique. They have many small pores or sieve pits. Each sieve pore is lined by a layer of callose. Its function is translocation of solute.



- (e) Centromere The two chromatids of chromosomes are attached to each other by a narrow area which is also known as primary constriction. It is the site at which the spindle attaches during cell division which is also concerned with anaphasic movement of chromosome. On the basis of position of centromere chromosomes shape is also determined like telocentric acrocentric, submetacentric, metacentric.
- 22. (a) Nostoc which is a filamentous blue green alge. The region maked as (P), in the figure is Heterocyst which is large sized, pale coloured thick-walled cell which occurs in terminal intercolary or lateral position It is specialised to perform nitrogen fixation. The region maked (Q) is Akinete which helps in asexual reproduction.
 - (b) It is T₂-phase of bacteriophage which comes under T-even phage and is also known as coliphages. The region marked as (a) in the figure is collar and the region marked as (b) is tail fibre.
 - (c) This ovule is anatropous because the ovule is inverted at 180° angle which is also called resupination. In this case, micropyle and funicle are closer.
 - (d) Epigynous flower (inferior ovary) The thalamus grows further upwards thus enclosing the ovary and finally fusing with it.
 - (e) This is vaxillary aestivation which is seen in the whorl of five petals where the posterior one is the larged and almost covers the two lateral petals and the latter in turn nearly overlap two anterior pefals, e.g., papilionaceae soyabeam, gram, etc.
- 23. (a) Pea In this case, placenta develops along the Junction of the two margins of the carpels in one chambered ovary which is known as marginal placentation. Inflorescence may be solitary axillary or terminal, raceme. Fruit type is pod or legume, where fruit is formed from superior unilocular ovary of a monocarpellary pistil.
 - (b) Coriander In this case, the ovary is mult-ichambered and placenta bearing ovules develop from the central axis which is known as axile.
 - Inflorescence is compound umbel because peduncle or main axis gives branches repeatedly once or twice in umbel of racamose manner. And fruit is of cremocarp type where fruit develops from anterior, bilocular ovary of a bicarpellary syncar-pous pistils with persistant stylopod or stylopodium.
 - (c) Wheat Since the ovary is unilocular and placenta develops directly on the thalamus and bears a single ovule at the base of the ovary. So, the placentation is of basal type. The inflorescence is spikelet which bears two empty glumes (bracts) and also bears IIIrd bract (flowering glumes) or lemma or lower palea. The fruit is of caryopsis type.
 - (d) Sunflower In this case, placentation is again of basal type because the ovary is unilocular and placenta develops directly on the thalamus and pears single ovule at the base of ovary.
 - The inflorescence is capitulum or head because its receptacle is flattened, bear sessile flowers and florets in a centripetal manner.
 - Fruit type is of cypsela in this case fruit develops from a monocarpellary pistil with superior, unilocular and uniovuled ovary.
 - (e) Mustard: Perietal placentation is present in mustard where ovary is one chambered and placenta bears the ovules which develops on the inner - wall of the ovary and their position corresponds to the confluent margins of the carpels and the number of placenta is equal to the number of carpel. The fruit is of siliqua type.
- 24. (a) **Culm:** The stem or stalk of a grass or sedge. Usually has a seed head at the top. The erect stem of a grass. The stem with solid nodes and hollow internodes is called culm. e.g., Bambusa is branched cylindrical,
 - **Caudex**: The caudex is an enlarged, woody base of the stem or trunk (located just below the gound) on some plants it is used for water storage. Many desert plants have a caudex, an adaptation to dry conditions. Some palms, cycads, and succulents have a caudex. e.g., Date plam.
 - (b) **Slime molds:** They are vegetative cells without cell wall while spores are with cellulosic cell wall Protistans that may represent a transition between protistans and fungi are called slime molds.



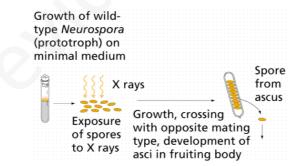
CBSE-PMT - 2007 MAINS SOLVED PAPER

Phylum of fungus like organisms within the kingdom Protista, commonly known as true slime molds. They exhibit characteristics of both protozoans (one-celled microorganisms) and fungi. Distributed worldwide, they usually occur in decaying plant material. About 500 species have been described. Also, myxomycetes, mycetozoa.

Fungi: They are vegetative cell with cell wall which is made up of either fungal cellulose chitin or both. Saprophytic and parasitic organisms that lack chlorophyll and include molds, rusts, mildews, smuts, mushrooms and yeast; singular, fungus.

They are aerobic, multicellular, nonphotosynthetic, heterotrophic microorganisms. The fungi include mushrooms, yeast, molds, and smuts. Fungi have two ecological advantages over bacteria: (1) they can grow in low moisture areas, and (2) they can grow in low pH environments.

- (d) **Biological Magnification:** Refers to the process whereby certain substances such as pesticides or heavy metals move up the food chain, work their way into rivers or lakes, and are eaten by aquatic organisms such as fish, which in turn are eaten by large birds, animals or humans. The substances become concentrated in tissues or internal organs as they move up the chain.
 - **Eutrophication:** Over-enrichment of a water body with nutrients, resulting in excessive growth of organisms and depletion of oxygen concentration. The process by which a body of water becomes either naturally or by pollution rich in dissolved nutrients (as phosphates) and often shallow with a seasonal deficiency in dissolved oxygen.e.g., Disease of crucifers caused by Albuginaceae (Peronosporales: Oomycota). Zinc oxide; the powdery product of corrosion of zinc or zinc-coated surfaces. Fungus causing a disease characterized by a white powdery mass of conidia.
- (e) **White rust :** It is a fungal disease caused by *Cystopus candidus* or *Albugo candida* on vegetative parts of crucifers.
 - **Brown rust :** It is a fungal disease caused by *Puccinia recondita* on vegetative parts of wheat plant.
- 25. (a) Jacob and monod gave the 'operon' model to explain the regulation of gene expression in the bacterium E. Coli in 1961.
 - (b) Beadle and Tatum proposed the "one gene one enzyme" theory. One gene codes for the production of one protein. "One gene one enzyme" has since been modified to "one gene one polypeptide" since many proteins (such as hemoglobin) are made of more than one polypeptide.



- (c) An Okazaki fragment is a relatively short fragment of DNA (with an RNA primer at the 5' terminus) created on the lagging strand during DNA replication. These fragments are processed by the replication machinery to produce a continous strand of DNA and hence a complete daughter DNA helix. It was given by Griffith.
- (d) Reverse transcriptase is the replication enzyme of retroviruses which was discovered by Temin and Baltimore.
- 26. (a) **Pneumatophores :** Vivipary pneumatophore an air-filled root (submerged or exposed) that can function as a respiratory organ of a marsh or swamp plant
 - **Vivipary:** A phenomenon that occurs when the embryo breaks through the seed coat (and defies natural growth inhibitors, such as are present in tomato and other fruit seeds) to begin growing, sometimes while the fruit is still attached to the parent plant.



(b) Marsilea; Eichhornia

Marsilea which is a water clover: water fern of Europe and Asia and the eastern United States distinguished by four leaflets resembling clover leaves

Eichhornea: Eichhornea Azurea is one of those plants used frequently in the so called 'Dutch aquariums". It is a very unusual plant with long bright green leaves spreading widely sideways, which makes it look very flat. It loves bright lighting, CO2 and rich bottom.

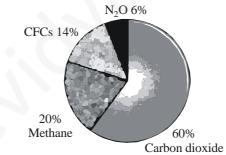
- (c) Monoceious, Geitonogamy
 - Monoecious term is used to denote bisexual condition means presence of both reproductive organs in the same organism. Geitonogamy is the transfer of pollen grains from the another to the stigma of another flower of the same plant. Although geitonogamy is functionally cross-pollination involving a pollinating agent, genetically it is similar to autogamy since the pollen grains come from the same plant.
- (d) Cycas and coralloid root (which has the form of coral; branching like coral)
- 27. (a) Heteospory(which is a condition in which an organism produces two different types and sizes of spores, viz. microspores and megaspores) and formation of female gametophyte inside megasporangium.
 - (b) Selaginella: The advent of reproduction by seeds was one of the most essential evolutionary steps in plant history: the vast majority of living plants are seed plants (spermatophytes). The seed habit includes the following set of defining characteristics: (1) heterospory, (2) occurrence of a single megaspore that germinates within an indehiscent megasporangium (nucellus) retained on the sporophyte, (3) enclosure of the megasporangium in an integument, and (4) capture of pollen before seed dispersal. Contrasting hypotheses about the single / multiple, saltational / gradual origin of the seed habit. Pteris and Dryopteros possess the seed habit.
 - (c) Mechanical Scarification, Stratification, Impaction.
 - Seeds of almost all plants growing in areas with marked seasonal temperature variations require a period of cold treatment prior to germination, just as buds do. This requirement is usually satisfied by our winter temperatures. There are several ways to break the dormancy of seeds. For example, for some species, if moist seed is exposed to a low temperature for many days, dormancy may be broken and the seed germinated. The average temperature and time are 5°C for 100 days). This horticultural procedure is called STRATIFICATION.
 - Dormancy may be caused by the embryo being immature or though mature, germination will not occur because of the external seed coat or dormancy may be controlled by the internal physiology of the seed or a combination of internal and external dormancies may be responsible.
 - Mechanical abrasion or breaking the seed coat, which is termed SCARIFICATION with a knife, file or sandpaper may allow the hard seed condition or inhibitor to be removed or metabolic activity requisite to germination to be initiated. Impaction or the third condition is to keep the seed under certain condition which breaks the seed dormancy.
- 28. (a) Sudden or inheritable It arises due to change in base pair of the gentic materials.
 - (b) New Alleles It is the term used by mendel to define genes which is also known as factor. It is the particular form of gene.
 - (c) Recessive If the gene is in homozygous state then both alleles are expressed, If it is in heterozygous then one is expressed (dominant)
 - (d) Codominance Both genes of allelo morphic pair express themselves equally in \mathbf{F}_1 hybrids.
 - (e) Wild type gene: Wild type, sometimes written wild type or wild-type, is the typical form of an organism, strain, gene, or characteristic as it occurs in nature. Wild type refers to the most common phenotype in the natural population. The phenotype can be dominant or recessive. In biology it relates specifically to the difference between a naturally occurring organism and one

that has been deliberately mutated. Mutant is an antonym of wild type.

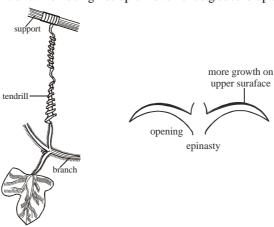


CBSE-PMT - 2007 MAINS SOLVED PAPER

- 29. (a) Photoperiodism. was first studied by Garner and Allard in 1920.
 - (b) SDP (short day plants) or long night plants-Chrysanthemum LDP (long day plants spinach
 - (c) Borthwick and Hendricks in 1952 reported phytochrome pigment. Induction of flowering.
- 30. (a) Indian Rhinoceros are now in the list of endangered species because its populations have decreased or habits have been reduced to the levels that pose immediate danger of extinction.
 - (b) Acid rain refers to precipitation with a pH of less than 5. It is, in fact, a mixture of H_2SO_4 and HNO₃.
 - (c) Somaclonal variations is a type of mutation which is spontaneous in origin. The variations observed among plants regenerated from tissue culture is termed as somaclonal variation.
 - (d) protoplasm fusion PEG
 - (e) Biopiracy turmeric
- 31. (a) Habitat and Niche: Habitat means to dwell. It is a specefic place where a species or population normally lives in nature, which is a physical area, some particular part of earth's surface, air, soil or water. It includes both living and non-living objects.
 - Niche The word niche literally means a specific place. How-ever, The ecologists use it for the habitat along with the role a species or population plays in its ecosystem. In other words, niche means the total interaction of a species with its environment or its functional position or status in an ecosystem. Xerophytic vegetation is found in desert.
 - (b) **Flora :** All species of plants that are found in a particular region, period, or special environment. Six floral kingdoms are commonly distinguished: Boreal (Holarctic), Paleotropical, Neotropical, South African (Capensic), Australian, and Antarctic. These kingdoms are further broken down into subkingdoms and regions, over which there is some dispute.
 - **Vegetation :** Types of plant species found in an area constitute the vegetation of the area. It is also the process of growth in plants. An abnormal growth or excrescence (especially a warty excrescence on the valves of the heart) is also known as vegetation.
- 32. (a) $CFC_S = 14\%$, $CH_4 = 20\%$, $N_2O = 6\%$ and the rest 60% are CO_2



(b) Type of movement of twiner is thigmotropic movement e.g cucurbit plant .







- 33. (a) According to the given conditions and graph a shows complete growth, b shows retarded growth and C shows moderate growth.
 - (b) Vitamin i.e Retinol

eVidyarthi

FREE Education

- (c) Hyper-concentration of retinol leads to hypervitaminosis A which is characterised by anorexia, headach, irritabilily, hepatosplenomegaly, dermatitis, bone pain, loss of hair in patch etc. Overdoses of phyuridoxine can cause peripheral neuropathy. Overdose of ascorbie acid is less likely to cause any problem because it can be rapidly cleared from the body.
- 34. (a) Earthworm is different from rest of animals because earthworm is monoecious (or) hermaphrodite while rest are dioecious.
 - (b) Scorpion and Honey bee carry poison to defend themselves from the enimy. Scorpion belongs to class Arachnida of phylum Arthropoda. Honey bee belongs class insecta of phylum Arthropoda.
 - (c) Bat and whale belong to class Mammalia. The bats are the only mammals which have wings and can really fly. Whale is the largest animal in existence and is the unhabitants of the open ocean, strandings and offshore sightings are rare.
 - (d) Earthworm which is also known as pheretima is the representative of phylum Annelida. Starfish is found in rocky area floor which is carnivorous, which possess greater power of regeneration and shows autotomy represents the phylum echinodermata.
 - (e) Bat and whales which are the members of class mammalia, like human have 3 ear oscicles in the order

3 ear ascicles are the characteristics of mammalia.

- 35. (a) In the graph (A) population remains stable that means it will be statronary phase or plateaus phase. While in the graph (B) it will the lag phase or exponential phase when the population will increase tremendously.
 - (b) Graph (A) shows the stable growth so the resources available will be more like getting jobs ultimately more professional job opportunity will be in the developed nation which will force to migrate the population from developing nation to the developed nation.



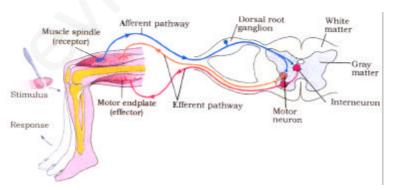


Diagram: Diagrammatic presentation of reflex action (showing knee jerk reflex)

- (a) It is knee jerk reflex.
- (b) In case of knee jerk reflex tendon of patella is tapped.
- (c) Gray matter is replaced by white matter. Efferent pathway should be afferent pathway and affarent pathway should be efferent pathwy because afferent end transmits the impulse via a dorsal nerve root in the CNS (at the level of spinal cord) and the efferent neuron then carries signals from CNS to the effector.



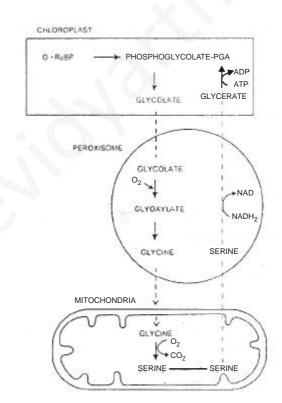
CBSE-PMT - 2007 MAINS SOLVED PAPER

- 37. (a) These two are the examples of vestgeal organs which were functional in ancestors but functionless in modern humans.
 - (b) The organs which occur in reduced form and are useless to the possessor, but are homologous to the fully developed, functional organs of related animals are called vestigal organs. The existence of vestigial or useless organs is satisfactorily explained by the doctrine of organic evolution. These organs were fully developed, functional and necessary in the ancestral forms, due to change in their mode of life.
 - (c) Coccyx, mammary glands in males, muscles of external ear in human (both male and female) belong to the same category of vestigial organs.
- 38. The given figures (a) and (b) are chloroplast and mitochondria respectively. Function of thylakoids which is marked as (1) figure (a):-

In thylakoids the primary process of energy transduction occurs i.e. light energy is converted into chemical energy. The reaction centers photosystem I and II are present in thylakoids. It also increases the surface area of inner membrane for photosynthesis.

Function of stroma which is marked as (2) in figure (a): It has ATP synthetase and e⁻ carriers. It has enzymes for amino acid synthesis, calvin cycle, fatty acid synthetase, nucleic acid and protein synthesis sulphate reduction.

39.



Photorespiratory Pathway